GREEN 1310NM/CWDM MICRO-OPTIC WDM

MWDMG13CS Series

Product Description

Oplink's Micro-Optic Wavelength Division Multiplexer (MWDM) is based on thin-film filter technology and patented athermal platform for optical device. The MWDM13CS is used to combine or separate 1310nm band and CWDM signals. This device offers very flat and wide passband, low insertion loss, and high isolation, which make it ideal for CWDM Network applications and Optical Amplification Systems. Oplink MWDM devices are Bellcore GR-1221 qualification tested and complied with industry green initiatives such as Rohs and WEEE. All Oplink products are epoxy-free in the optical path.



Performance Specification

MWDMG13CS Series			Min	Max	Unit
Pass Channel Wavelength Range λ1		Type 13CS	1260	1360	nm
		Type CS13	1460	1620	nm
Reflection Channel Wavelength Range λ2		Type 13CS	1460	1620	nm
		Type CS13	1260	1360	nm
Insertion Loss *	Pass Channel @ λ1			0.7	dB
	Reflect Channel @ λ2			0.7 : High Isolation 0.5 : Standard	dB
Isolation	Reflect Channel @ λ1		30 : High Isolation 15: Standard		dB
	Pass Channel @ λ2		40		dB
Passband Ripple				0.3	dB
Directivity			50		dB
Return Loss			50		dB
Polarization Dependent Loss				0.1	dB
Polarization Mode Dispersion				0.05	ps
Maximum Power Handling				500	mW
Fiber Type			Corning SMF-28		
Operating Temperature			0 to +70		°C
Storage Temperature			-40 to +85		°C
Package Dimensions **	250 μm Bare Fiber 900 μm Loose Tube		P1: (ø) 5.5 x (L) 34.0 P2: (ø) 5.5 x (L) 40.0		mm

Note:

Features

- Environmental Green Plan Compliance
- Wide Operating Wavelength Range
- Compact Size
- Low Insertion Loss
- ♦ High Channel Isolation
- ♦ Ultra Low PDL and PMD
- ♦ Highly Stable & Reliable
- Epoxy-free Optical Path

Applications

- Bi-directional WDM Systems
- Uni-directional WDM Systems
- System Monitoring
- ♦ Transmitters & Fiber
- Laboratory R&D



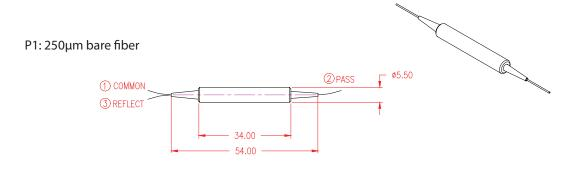
^{*} Values are referenced without connector loss.

^{**} The mechanical tolerance should be \pm -0.2 mm on all package dimensions unless otherwise custom specified.




MWDMG13CS SERIES

Mechanical Drawing / Package Dimensions (dimension in mm)

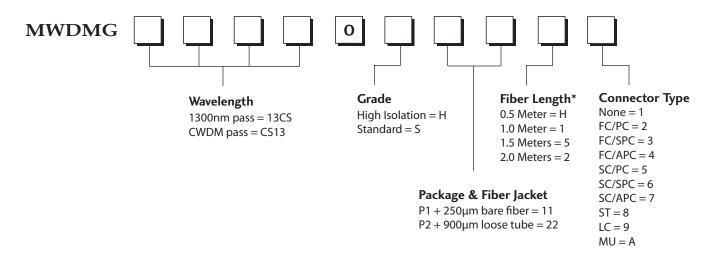


P2: 900µm loose tube



Ordering Information

Oplink can provide a remarkable range of customized optical solutions. For detail, please contact Oplink's OEM design team or account manager for your requirements and ordering information (510) 933-7200.



^{*} The tolerance of fiber length is $\pm -0.1m$. 1 meter is standard. The lead-time for special fiber length will be longer.