

# Slotted Edge Registration Sensor

E3S-GS

# Grooved Head Sensor with Built-In DC Amplifiers

- Fast 1 ms maximum response time ideal for packaging applications
- 1 cm groove type detects marks on transparent film
- 3 cm groove type detects edges, labels and marks
- Emitter and receiver separated by a fixed gap simplifies installation and eliminates alignment problems
- Sensitivity adjustment standard
- Choose NPN and PNP output models
- Wire-selectable light-on/dark-on operation
- Ready-to-use: prewired with 2 m (6.56 ft) cable and includes mounting bracket





## Ordering Information .

#### **■ SENSORS**

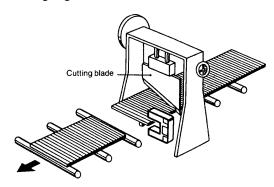
Method of detection		Through-beam, in one-piece grooved head	
Sensing distance		1 cm (0.39 in)	3 cm (1.18 in)
Application		Mark detection	General purpose
Part number	NPN output	E3S-GS1E4	E3S-GS3E4
	PNP output	E3S-GS1B4	E3S-GS3B4

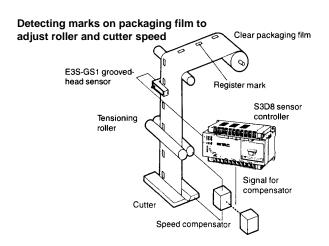
#### **■ REPLACEMENT PARTS**

Description	Part number
Sensitivity adjuster knob (supplied with each sensor)	E39-G1

#### **■ TYPICAL APPLICATIONS**

Detecting edge of material to activate cutter



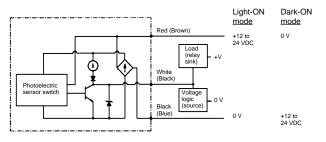


# Specifications\_

Part number			E3S-GS1□4	E3S-GS3□4	
Method of detection			Through-beam, one-piece grooved head		
Supply voltage			12 to 24 VDC		
Current consumption			40 mA max.		
Groove width			1 cm (0.39 in) 3 cm (1.18 in)		
Light source			Pulse modulated green LED	Pulse modulated infrared LED	
Detectable object type			Marks on transparent shet, 2 x 3 mm (0.08 x 0.12 in) minimum mark dimension	Opaque materials, 3 mm (0.12 in) minimum diameter	
Sensitivity			Adjustable		
Mutual interference protection			Provided		
Control	DC	Туре	NPN-SPST open collector with constant current source (E3S-GS□E4)		
output	solid-		PNP-SPST open collector (E3S-GS□B4)		
	state	Max. load		y, sink) logic: 80 mA	
				ource) logic: 1.5 to 3 mA	
		Max. on-state	PNP type: Load (relay	y, source) logic: 100 mA	
		voltage drop	I VDC		
Response time On Off		On	1 ms max.		
		Off	1 ms max.		
Circuit protection		Output short- circuit	Provided		
		DC power supply reverse polarity	Provided		
Indicators		Light Incident (red LED), Output Stability (green LED)			
Materials Lens Case		Lens	Plastic		
		Case	Plastic	Diecast zinc	
		Cable sheath	Plastic		
Mounting			Side mounting with two through holes; Bracket E39-L5 and hardware included		
Connections Prewired		3-conductor cable, 2 m (6.56 ft) length			
Weight		100 g (3.35 oz.)	230 g (8.11 oz.)		
Enclosure ratings  UL  NEMA  IEC 144		_	•		
		NEMA	1, 2, 12	1, 4, 4X, 12, 13	
		IEC 144	IP65 IP67		
Approvals UL CSA		_			
		CSA	_		
Ambient Operating		-25° to 55°C (-13° to 131°F)			
temperature Storage		Storage	-40° to 70°C (-40° to 158°F)		
1			15 15 15 15 15 15 15		

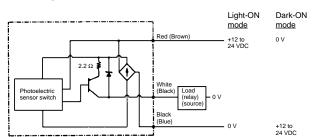
#### ■ OUTPUT CIRCUIT DIAGRAMS

#### **NPN** output



Note: IEC colors are shown in parentheses.

#### PNP output

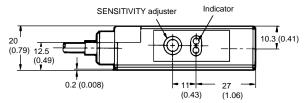


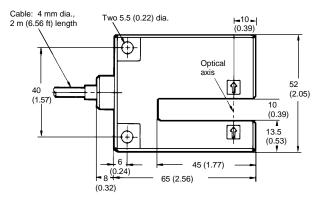
## **Dimensions**

Unit: mm (inch)

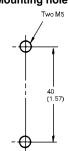
#### **■ SENSORS**

#### E3S-GS1□4

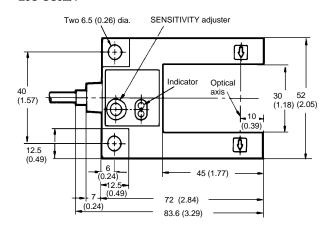


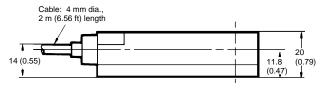


#### **Mounting holes**

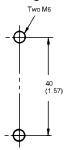


#### E3S-GS3□4



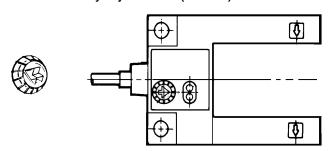


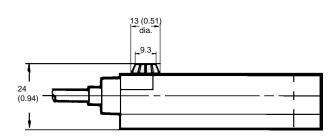
#### **Mounting holes**



#### **■** ACCESSORIES

E3S-G1 Sensitivity Adjuster Knob (included)





## OMRON

**OMRON ELECTRONICS LLC**One East Commerce Drive
Schaumburg, IL 60173

1-800-55-OMRON

**OMRON ON-LINE** 

Global - http://www.omron.com USA - http://www.omron.com/oei Canada - http://www.omron.com/oci **OMRON CANADA, INC.** 

885 Milner Avenue Scarborough, Ontario M1B 5V8 **416-286-6465** 

Cat. No. CEDSAX4

11/01

Specifications subject to change without notice.

Printed in the U.S.A.