1500 Watt Mosorb™ Zener Transient Voltage Suppressors

Unidirectional*

Mosorb devices are designed to protect voltage sensitive components from high voltage, high—energy transients. They have excellent clamping capability, high surge capability, low zener impedance and fast response time. These devices are ON Semiconductor's exclusive, cost-effective, highly reliable Surmetic™ axial leaded package and are ideally-suited for use in communication systems, numerical controls, process controls, medical equipment, business machines, power supplies and many other industrial/consumer applications, to protect CMOS, MOS and Bipolar integrated circuits.

Features

- Working Peak Reverse Voltage Range 5.8 V to 214 V
- Peak Power 1500 Watts @ 1 ms
- ESD Rating of Class 3 (>16 kV) per Human Body Model
- Maximum Clamp Voltage @ Peak Pulse Current
- Low Leakage < 5 μA Above 10 V
- UL 497B for Isolated Loop Circuit Protection
- Response Time is Typically < 1 ns
- Pb-Free Packages are Available

Mechanical Characteristics

CASE: Void-free, transfer-molded, thermosetting plastic

FINISH: All external surfaces are corrosion resistant and leads are

readily solderable

MAXIMUM LEAD TEMPERATURE FOR SOLDERING PURPOSES:

230°C, 1/16 in from the case for 10 seconds **POLARITY:** Cathode indicated by polarity band

MOUNTING POSITION: Any



ON Semiconductor®

http://onsemi.com





MARKING DIAGRAM



A = Assembly Location 1.5KExxxA = ON Device Code 1N6xxxA = JEDEC Device Code

YY = Year WW = Work Week

(See Table on Page 3) = Pb-Free Package

(Note: Microdot may be in either location)

ORDERING INFORMATION

Device	Package	Shipping [†]		
1.5KExxxA	Axial Lead	500 Units/Box		
1.5KExxxAG	Axial Lead (Pb-Free)	500 Units/Box		
1.5KExxxARL4	Axial Lead	1500/Tape & Reel		
1.5KExxxARL4G	Axial Lead (Pb-Free)	1500/Tape & Reel		
1N6xxxA	Axial Lead	500 Units/Box		
1N6xxxAG	Axial Lead (Pb-Free)	500 Units/Box		
1N6xxxARL4	Axial Lead	1500/Tape & Reel		
1N6xxxARL4G	Axial Lead (Pb-Free)	1500/Tape & Reel		

[†]For information on tape and reel specifications, including part orientation and tape sizes, please refer to our Tape and Reel Packaging Specifications Brochure, BRD8011/D.

Preferred devices are recommended choices for future use and best overall value.

^{*}For additional information on our Pb-Free strategy and soldering details, please download the ON Semiconductor Soldering and Mounting Techniques Reference Manual, SOLDERRM/D.

MAXIMUM RATINGS

Rating	Symbol	Value	Unit
Peak Power Dissipation (Note 1) @ T _L ≤ 25°C	P _{PK}	1500	W
Steady State Power Dissipation @ T _L ≤ 75°C, Lead Length = 3/8 in Derated above T _L = 75°C	P _D	5.0 20	W mW/°C
Thermal Resistance, Junction-to-Lead	$R_{ hetaJL}$	20	°C/W
Forward Surge Current (Note 2) @ T _A = 25°C	I _{FSM}	200	Α
Operating and Storage Temperature Range	T _J , T _{stg}	– 65 to +175	°C

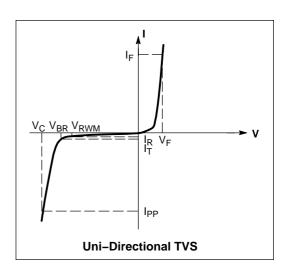
Stresses exceeding Maximum Ratings may damage the device. Maximum Ratings are stress ratings only. Functional operation above the Recommended Operating Conditions is not implied. Extended exposure to stresses above the Recommended Operating Conditions may affect

- Nonrepetitive current pulse per Figure 5 and derated above T_A = 25°C per Figure 2.
 1/2 sine wave (or equivalent square wave), PW = 8.3 ms, duty cycle = 4 pulses per minute maximum.

NOTES: Please see 1.5KE6.8CA to 1.5KE250CA for Bidirectional Devices

ELECTRICAL CHARACTERISTICS (T_A = 25°C unless otherwise noted, $V_F = 3.5 \text{ V Max.}$, $I_F \text{ (Note 3)} = 100 \text{ A)}$

Symbol	Parameter			
I _{PP}	Maximum Reverse Peak Pulse Current			
V _C	Clamping Voltage @ I _{PP}			
V _{RWM}	Working Peak Reverse Voltage			
I _R	Maximum Reverse Leakage Current @ V _{RWM}			
V _{BR}	Breakdown Voltage @ I _T			
I _T	Test Current			
ΘV _{BR}	Maximum Temperature Coefficient of V _{BR}			
I _F	Forward Current			
V_{F}	Forward Voltage @ I _F			



ELECTRICAL CHARACTERISTICS ($T_A = 25^{\circ}C$ unless otherwise noted, $V_F = 3.5 \text{ V}$ Max. @ I_F (Note 3) = 100 A)

Device D			V _{RWM}		Breakdown Voltage			V _C @ I _{PP} (Note 7)			
Device				I _R @ V _{RWM}	V _{BR}	(Note 6) (V	olts)	@ I _T	v _c	I _{PP}	ΘV_{BR}
1.5KE7.5Å G 1N6268Å, G 6.4 500 7.13 7.5 7.88 10 11.3 132 0.061 1.5KE8.1A, G 1N6269Å, G 7.02 200 7.79 8.2 8.61 10 12.1 124 0.068 1.5KE10Å, G 1N6270Å, G 7.78 50 8.65 9.1 9.55 1 13.4 112 0.068 1.5KE10Å, G 1N6271Å, G 8.55 10 9.5 10 10.5 1 14.5 103 0.073 1.5KE1A, G 1N6273Å, G 10.2 5 11.4 12 12.6 1 16.7 90 0.078 1.5KE13Å, G 1N6278Å, G 11.1 5 12.4 13 13.7 1 18.2 82 0.081 1.5KE13Å, G 1N6278Å, G 12.8 5 14.3 15 15.8 1 21.2 71 0.086 1.5KE18Å, G 1N6278Å, G 15.3 5 17.1 18 18.9 1 25.2 59.5 0.088 1.5KE2AÅ, G 1N627A, G 18.8	Device [†]		(Volts)	(μA)	Min	Nom	Max	(mA)	(Volts)	(A)	
1.5KEB.2A, G 1N6270A, G 7.02 200 7.79 8.2 8.61 10 12.1 12.4 0.065 1.5KE9.1A, G 1N6270A, G 7.78 50 8.65 9.1 9.55 1 13.4 112 0.068 1.5KE10A, G 1N6272A, G 9.4 5 10.5 11 11.6 1 15.6 96 0.075 1.5KE13A, G 1N6273A, G 10.2 5 11.4 12.2 1.6 1 16.7 90 0.078 1.5KE13A, G 1N6275A, G 11.1 5 12.4 13 13.7 1 18.2 82 0.081 1.5KE15A, G 1N6276A, G 13.6 5 15.2 16 16.8 1 22.2 71 0.084 1.5KE18A, G 1N6277A, G 15.3 5 17.1 18 18.9 1 22.2 5 67 0.086 1.5KE2BA, G 1N6277A, G 15.3 5 17.1 18 <t< td=""><td>1.5KE6.8A, G</td><td>1N6267A, G</td><td>5.8</td><td>1000</td><td>6.45</td><td>6.8</td><td>7.14</td><td>10</td><td>10.5</td><td>143</td><td>0.057</td></t<>	1.5KE6.8A, G	1N6267A, G	5.8	1000	6.45	6.8	7.14	10	10.5	143	0.057
1.5KE9.1A, G	1.5KE7.5A, G	1N6268A, G	6.4	500	7.13	7.5	7.88	10	11.3	132	0.061
1.5KE10A, G	1.5KE8.2A, G	1N6269A, G	7.02	200	7.79	8.2	8.61	10	12.1	124	0.065
1.5KE11A, G 1N6272A, G 9.4 5 10.5 11 11.6 1 15.6 96 0.075 1.5KE12A, G 1N6273A, G 10.2 5 11.4 12 12.6 1 16.7 90 0.078 1.5KE13A, G 1N6277A, G 12.8 5 14.3 15 15.8 1 21.2 71 0.084 1.5KE16A, G 1N6277A, G 13.6 5 15.2 16 16.8 1 22.5 67 0.086 1.5KE18A, G 1N6277A, G 15.3 5 17.1 18 18.9 1 25.2 59.5 0.086 1.5KE2AA, G 1N6279A, G 18.8 5 20.9 22 23.1 1 30.6 49 0.092 1.5KE2AA, G 1N628A, G 20.5 5 22.8 24 25.2 1 33.2 45 0.094 1.5KE2AA, G 1N628A, G 23.1 5 25.7 27 28.4 1	1.5KE9.1A, G	1N6270A, G	7.78	50	8.65	9.1	9.55	1	13.4	112	0.068
1.5KE12A, G 1N6273A, G 10.2 5 11.4 12 12.6 1 16.7 90 0.078 1.5KE13A, G 1N6273A, G 11.1 5 12.4 13 13.7 1 18.2 82 0.081 1.5KE16A, G 1N6275A, G 12.8 5 14.3 15 15.8 1 21.2 71 0.084 1.5KE16A, G 1N6276A, G 13.6 5 15.2 16 16.8 1 22.5 67 0.086 1.5KE16A, G 1N6278A, G 15.3 5 17.1 18 18.9 1 25.2 59.5 0.088 1.5KE2A, G 1N6278A, G 17.1 5 19 20 21 1 27.7 54 0.09 1.5KE2A, G 1N6280A, G 20.5 5 22.8 24 25.2 1 33.2 45 0.094 1.5KE27A, G 1N6281A, G 23.1 5 25.7 27 28.4 1 37.5 40 0.096 1.5KE30A, G 1N6283A, G 28.2 5 </td <td>1.5KE10A, G</td> <td>1N6271A, G</td> <td></td> <td>10</td> <td>9.5</td> <td>10</td> <td>10.5</td> <td>1</td> <td>14.5</td> <td>103</td> <td>0.073</td>	1.5KE10A, G	1N6271A, G		10	9.5	10	10.5	1	14.5	103	0.073
1.5KE13A, G	1.5KE11A, G	1N6272A, G	9.4		10.5	11	11.6	1	15.6	96	0.075
1.5KE15A, G 1N6275A, G 12.8 5 14.3 15 15.8 1 21.2 71 0.084 1.5KE16A, G 1N6276A, G 13.6 5 15.2 16 16.8 1 22.5 67 0.086 1.5KE16A, G 1N6277A, G 15.3 5 17.1 18 18.9 1 25.2 59.5 0.086 1.5KE2A, G 1N6278A, G 17.1 5 19 20 21 1 27.7 54 0.09 1.5KE2A, G 1N6280A, G 20.5 5 22.8 24 25.2 1 33.2 45 0.094 1.5KE27A, G 1N6281A, G 23.1 5 25.7 27 28.4 1 37.5 40 0.096 1.5KE30A, G 1N6281A, G 23.1 5 25.7 27 28.4 1 37.5 40 0.096 1.5KE30A, G 1N628A, G 28.2 5 31.4 33 34.7 1	1.5KE12A, G	,	10.2		11.4	12	12.6		16.7		0.078
1.5KE16A, G 1N6276A, G 13.6 5 15.2 16 16.8 1 22.5 67 0.086 1.5KE18A, G 1N6277A, G 15.3 5 17.1 18 18.9 1 25.2 59.5 0.088 1.5KE20A, G 1N6278A, G 17.1 5 19 20 21 1 27.7 54 0.09 1.5KE24A, G 1N6280A, G 20.5 5 22.8 24 25.2 1 33.2 45 0.094 1.5KE27A, G 1N6280A, G 20.5 5 22.8 24 25.2 1 33.2 45 0.094 1.5KE30A, G 1N6280A, G 25.6 5 28.5 30 31.5 1 41.4 36 0.097 1.5KE30A, G 1N6280A, G 30.8 5 34.2 36 37.8 1 49.9 30 0.098 1.5KE30A, G 1N6280A, G 33.3 5 37.1 39 41 1	1.5KE13A, G	1N6274A, G	11.1	5	12.4	13	13.7	1	18.2	82	0.081
1.5KE18A, G 1N6277A, G 15.3 5 17.1 18 18.9 1 25.2 59.5 0.088 1.5KE20A, G 1N6278A, G 18.8 5 20.9 22 23.1 1 30.6 49 0.092 1.5KE24A, G 1N6280A, G 20.5 5 22.8 24 25.2 1 33.2 45 0.094 1.5KE27A, G 1N6281A, G 23.1 5 25.7 27 28.4 1 37.5 40 0.096 1.5KE30A, G 1N6281A, G 23.1 5 25.7 27 28.4 1 37.5 40 0.096 1.5KE33A, G 1N6284A, G 28.2 5 31.4 33 34.7 1 45.7 33 0.098 1.5KE39A, G 1N6285A, G 30.8 5 34.2 36 37.8 1 49.9 30 0.099 1.5KE39A, G 1N6286A, G 36.8 5 34.2 36 37.8 1 49.9 30 0.099 1.5KE43A, G 1N6286A, G 36.8		1N6275A, G	12.8		14.3	15	15.8	1	21.2	71	0.084
1.5KE20A, G	1.5KE16A, G		13.6	5	15.2	16	16.8	1	22.5	67	0.086
1.5KE22A, G 1N6279A, G 18.8 5 20.9 22 23.1 1 30.6 49 0.092 1.5KE27A, G 1N6280A, G 20.5 5 22.8 24 25.2 1 33.2 45 0.094 1.5KE37A, G 1N6281A, G 23.1 5 25.7 27 28.4 1 37.5 40 0.096 1.5KE30A, G 1N6283A, G 28.2 5 31.4 33 34.7 1 45.7 33 0.098 1.5KE39A, G 1N6285A, G 30.8 5 34.2 36 37.8 1 49.9 30 0.099 1.5KE39A, G 1N6285A, G 33.3 5 37.1 39 41 1 53.9 28 0.1 1.5KE47A, G 1N6286A, G 36.8 5 40.9 43 45.2 1 59.3 25.3 0.101 1.5KE47A, G 1N6286A, G 43.6 5 44.7 47 49.4 1	1.5KE18A, G	1N6277A, G	15.3		17.1	18	18.9	1	25.2	59.5	0.088
1.5KE24A, G 1N6280A, G 20.5 5 22.8 24 25.2 1 33.2 45 0.094 1.5KE37A, G 1N6281A, G 23.1 5 25.7 27 28.4 1 37.5 40 0.096 1.5KE30A, G 1N6283A, G 28.2 5 31.4 33 34.7 1 45.7 33 0.099 1.5KE36A, G 1N6285A, G 33.3 5 37.1 39 41 1 53.9 28 0.1 1.5KE47A, G 1N6286A, G 36.8 5 40.9 43 45.2 1 59.3 25.3 0.101 1.5KE47A, G 1N6287A, G 40.2 5 44.7 47 49.4 1 64.8 23.2 0.101 1.5KE51A, G 1N6288A, G 43.6 5 48.5 51 53.6 1 70.1 21.4 0.102 1.5KE56A, G 1N6298A, G 47.8 5 53.2 56 58.8 1 <td>1.5KE20A, G</td> <td>1N6278A, G</td> <td>17.1</td> <td>5</td> <td>19</td> <td>20</td> <td>21</td> <td>1</td> <td>27.7</td> <td>54</td> <td>0.09</td>	1.5KE20A, G	1N6278A, G	17.1	5	19	20	21	1	27.7	54	0.09
1.5KE27A, G 1N6281A, G 23.1 5 25.7 27 28.4 1 37.5 40 0.096 1.5KE30A, G 1N6282A, G 25.6 5 28.5 30 31.5 1 41.4 36 0.097 1.5KE33A, G 1N628A, G 30.8 5 31.4 33 34.7 1 45.7 33 0.098 1.5KE39A, G 1N628A, G 33.3 5 37.1 39 41 1 53.9 28 0.1 1.5KE47A, G 1N628FA, G 36.8 5 40.9 43 45.2 1 59.3 25.3 0.101 1.5KE47A, G 1N628FA, G 40.2 5 44.7 47 49.4 1 64.8 23.2 0.101 1.5KE51A, G 1N628BA, G 43.6 5 48.5 51 53.6 1 70.1 21.4 0.102 1.5KE51A, G 1N629BA, G 47.8 5 53.2 56 58.8 1	1.5KE22A, G	1N6279A, G	18.8	5	20.9	22	23.1	1	30.6	49	0.092
1.5KE30A, G 1N6282A, G 25.6 5 28.5 30 31.5 1 41.4 36 0.097 1.5KE33A, G 1N6283A, G 28.2 5 31.4 33 34.7 1 45.7 33 0.098 1.5KE39A, G 1N6284A, G 30.8 5 34.2 36 37.8 1 49.9 30 0.099 1.5KE39A, G 1N6286A, G 33.3 5 37.1 39 41 1 53.9 28 0.1 1.5KE47A, G 1N6286A, G 36.8 5 40.9 43 45.2 1 59.3 25.3 0.101 1.5KE47A, G 1N6287A, G 40.2 5 44.7 47 49.4 1 64.8 23.2 0.101 1.5KE51A, G 1N6289A, G 47.8 5 53.2 56 58.8 1 77 19.5 0.103 1.5KE66A, G 1N6299A, G 53 5 58.9 62 65.1 1	1.5KE24A, G	1N6280A, G	20.5	5	22.8	24	25.2	1	33.2	45	0.094
1.5KE33A, G 1N6283A, G 28.2 5 31.4 33 34.7 1 45.7 33 0.098 1.5KE39A, G 1N6285A, G 30.8 5 34.2 36 37.8 1 49.9 30 0.099 1.5KE39A, G 1N6285A, G 33.3 5 37.1 39 41 1 53.9 28 0.1 1.5KE47A, G 1N6286A, G 36.8 5 40.9 43 45.2 1 59.3 25.3 0.101 1.5KE47A, G 1N628A, G 43.6 5 44.7 47 49.4 1 64.8 23.2 0.101 1.5KE51A, G 1N628A, G 43.6 5 48.5 51 53.6 1 70.1 21.4 0.102 1.5KE56A, G 1N628A, G 43.6 5 48.5 51 53.6 1 70.1 21.4 0.102 1.5KE56A, G 1N628A, G 47.8 5 53.2 56 58.8 1	1.5KE27A, G	1N6281A, G	23.1		25.7	27	28.4	1	37.5	40	0.096
1.5KE36A, G 1N6284A, G 30.8 5 34.2 36 37.8 1 49.9 30 0.099 1.5KE39A, G 1N6285A, G 33.3 5 37.1 39 41 1 53.9 28 0.1 1.5KE47A, G 1N6287A, G 40.2 5 44.7 47 49.4 1 64.8 23.2 0.101 1.5KE51A, G 1N6288A, G 43.6 5 48.5 51 53.6 1 70.1 21.4 0.102 1.5KE56A, G 1N6298A, G 47.8 5 53.2 56 58.8 1 77 19.5 0.103 1.5KE6BA, G 1N6290A, G 53 5 58.9 62 65.1 1 85 17.7 0.104 1.5KE6BA, G 1N6291A, G 58.1 5 64.6 68 71.4 1 92 16.3 0.104 1.5KE75A, G 1N6293A, G 70.1 5 77.9 82 86.1 1	1.5KE30A, G	1N6282A, G	25.6	5	28.5	30	31.5	1	41.4	36	0.097
1.5KE39A, G 1N6285A, G 33.3 5 37.1 39 41 1 53.9 28 0.1 1.5KE43A, G 1N6286A, G 36.8 5 40.9 43 45.2 1 59.3 25.3 0.101 1.5KE47A, G 1N6287A, G 40.2 5 44.7 47 49.4 1 64.8 23.2 0.101 1.5KE51A, G 1N6288A, G 43.6 5 48.5 51 53.6 1 70.1 21.4 0.102 1.5KE56A, G 1N6289A, G 47.8 5 53.2 56 58.8 1 77 19.5 0.103 1.5KE62A, G 1N6290A, G 53 5 58.9 62 65.1 1 85 17.7 0.104 1.5KE68A, G 1N6291A, G 58.1 5 64.6 68 71.4 1 92 16.3 0.104 1.5KE75A, G 1N6292A, G 64.1 5 71.3 75 78.8 1	1.5KE33A, G	1N6283A, G	28.2	5	31.4	33	34.7	1	45.7	33	0.098
1.5KE43A, G 1N6286A, G 36.8 5 40.9 43 45.2 1 59.3 25.3 0.101 1.5KE47A, G 1N6287A, G 40.2 5 44.7 47 49.4 1 64.8 23.2 0.101 1.5KE51A, G 1N6288A, G 43.6 5 48.5 51 53.6 1 70.1 21.4 0.102 1.5KE56A, G 1N6289A, G 47.8 5 53.2 56 58.8 1 77 19.5 0.103 1.5KE68A, G 1N6290A, G 53 5 58.9 62 65.1 1 85 17.7 0.104 1.5KE68A, G 1N6291A, G 58.1 5 64.6 68 71.4 1 92 16.3 0.104 1.5KE75A, G 1N6293A, G 70.1 5 77.9 82 86.1 1 103 14.6 0.105 1.5KE91A, G 1N6293A, G 70.1 5 77.9 82 86.1 1	1.5KE36A, G	1N6284A, G	30.8		34.2	36	37.8	1	49.9	30	0.099
1.5KE47A, G 1N6287A, G 40.2 5 44.7 47 49.4 1 64.8 23.2 0.101 1.5KE51A, G 1N6288A, G 43.6 5 48.5 51 53.6 1 70.1 21.4 0.102 1.5KE56A, G 1N6289A, G 47.8 5 53.2 56 58.8 1 77 19.5 0.103 1.5KE62A, G 1N6290A, G 53 5 58.9 62 65.1 1 85 17.7 0.104 1.5KE68A, G 1N6291A, G 58.1 5 64.6 68 71.4 1 92 16.3 0.104 1.5KE75A, G 1N6292A, G 64.1 5 71.3 75 78.8 1 103 14.6 0.105 1.5KE82A, G 1N6293A, G 70.1 5 77.9 82 86.1 1 113 13.3 0.105 1.5KE100A, G 1N6294A, G 77.8 5 86.5 91 95.5 1	1.5KE39A, G	1N6285A, G	33.3	5	37.1	39	41	1	53.9	28	0.1
1.5KE51A, G 1N6288A, G 43.6 5 48.5 51 53.6 1 70.1 21.4 0.102 1.5KE56A, G 1N6289A, G 47.8 5 53.2 56 58.8 1 77 19.5 0.103 1.5KE62A, G 1N6290A, G 53 5 58.9 62 65.1 1 85 17.7 0.104 1.5KE68A, G 1N6291A, G 58.1 5 64.6 68 71.4 1 92 16.3 0.104 1.5KE75A, G 1N6292A, G 64.1 5 71.3 75 78.8 1 103 14.6 0.105 1.5KE82A, G 1N6293A, G 70.1 5 77.9 82 86.1 1 113 13.3 0.105 1.5KE91A, G 1N6294A, G 77.8 5 86.5 91 95.5 1 125 12 0.106 1.5KE100A, G 1N6295A, G 85.5 5 95 100 105 1	1.5KE43A, G	1N6286A, G	36.8	5	40.9	43	45.2	1	59.3	25.3	0.101
1.5KE56A, G 1N6289A, G 47.8 5 53.2 56 58.8 1 77 19.5 0.103 1.5KE62A, G 1N6290A, G 53 5 58.9 62 65.1 1 85 17.7 0.104 1.5KE68A, G 1N6291A, G 58.1 5 64.6 68 71.4 1 92 16.3 0.104 1.5KE75A, G 1N6292A, G 64.1 5 71.3 75 78.8 1 103 14.6 0.105 1.5KE82A, G 1N6293A, G 70.1 5 77.9 82 86.1 1 113 13.3 0.105 1.5KE91A, G 1N6294A, G 77.8 5 86.5 91 95.5 1 125 12 0.106 1.5KE100A, G 1N6295A, G 85.5 5 95 100 105 1 137 11 0.106 1.5KE100A, G 1N6296A, G 94 5 105 110 116 1	1.5KE47A, G	1N6287A, G	40.2	5	44.7	47	49.4	1	64.8	23.2	0.101
1.5KE62A, G 1N6290A, G 53 5 58.9 62 65.1 1 85 17.7 0.104 1.5KE68A, G 1N6291A, G 58.1 5 64.6 68 71.4 1 92 16.3 0.104 1.5KE75A, G 1N6292A, G 64.1 5 71.3 75 78.8 1 103 14.6 0.105 1.5KE82A, G 1N6293A, G 70.1 5 77.9 82 86.1 1 113 13.3 0.105 1.5KE91A, G 1N6294A, G 77.8 5 86.5 91 95.5 1 125 12 0.106 1.5KE100A, G 1N6295A, G 85.5 5 95 100 105 1 137 11 0.106 1.5KE110A, G 1N6296A, G 94 5 105 110 116 1 152 9.9 0.107 1.5KE120A, G 1N6297A, G 102 5 114 120 126 1 165 9.1 0.107 1.5KE150A, G 1N6299A, G 128 5 <td>1.5KE51A, G</td> <td>1N6288A, G</td> <td>43.6</td> <td></td> <td>48.5</td> <td>51</td> <td>53.6</td> <td>1</td> <td>70.1</td> <td>21.4</td> <td>0.102</td>	1.5KE51A, G	1N6288A, G	43.6		48.5	51	53.6	1	70.1	21.4	0.102
1.5KE68A, G 1N6291A, G 58.1 5 64.6 68 71.4 1 92 16.3 0.104 1.5KE75A, G 1N6292A, G 64.1 5 71.3 75 78.8 1 103 14.6 0.105 1.5KE82A, G 1N6293A, G 70.1 5 77.9 82 86.1 1 113 13.3 0.105 1.5KE91A, G 1N6294A, G 77.8 5 86.5 91 95.5 1 125 12 0.106 1.5KE100A, G 1N6295A, G 85.5 5 95 100 105 1 137 11 0.106 1.5KE110A, G 1N6296A, G 94 5 105 110 116 1 152 9.9 0.107 1.5KE120A, G 1N6297A, G 102 5 114 120 126 1 165 9.1 0.107 1.5KE130A, G 1N6299A, G 111 5 124 130 137 1 179 8.4 0.107 1.5KE150A, G 1N6300A, G 136 5 </td <td>1.5KE56A, G</td> <td>1N6289A, G</td> <td>47.8</td> <td>5</td> <td>53.2</td> <td>56</td> <td>58.8</td> <td>1</td> <td>77</td> <td>19.5</td> <td>0.103</td>	1.5KE56A, G	1N6289A, G	47.8	5	53.2	56	58.8	1	77	19.5	0.103
1.5KE75A, G 1N6292A, G 64.1 5 71.3 75 78.8 1 103 14.6 0.105 1.5KE82A, G 1N6293A, G 70.1 5 77.9 82 86.1 1 113 13.3 0.105 1.5KE91A, G 1N6294A, G 77.8 5 86.5 91 95.5 1 125 12 0.106 1.5KE100A, G 1N6295A, G 85.5 5 95 100 105 1 137 11 0.106 1.5KE110A, G 1N6296A, G 94 5 105 110 116 1 152 9.9 0.107 1.5KE120A, G 1N6297A, G 102 5 114 120 126 1 165 9.1 0.107 1.5KE130A, G 1N6298A, G 111 5 124 130 137 1 179 8.4 0.107 1.5KE150A, G 1N6299A, G 128 5 143 150 158 1 207 7.2 0.108 1.5KE160A, G 1N6300A, G 136 5 <td>1.5KE62A, G</td> <td>1N6290A, G</td> <td>53</td> <td>5</td> <td>58.9</td> <td>62</td> <td>65.1</td> <td>1</td> <td>85</td> <td>17.7</td> <td>0.104</td>	1.5KE62A, G	1N6290A, G	53	5	58.9	62	65.1	1	85	17.7	0.104
1.5KE82A, G 1N6293A, G 70.1 5 77.9 82 86.1 1 113 13.3 0.105 1.5KE91A, G 1N6294A, G 77.8 5 86.5 91 95.5 1 125 12 0.106 1.5KE100A, G 1N6295A, G 85.5 5 95 100 105 1 137 11 0.106 1.5KE110A, G 1N6296A, G 94 5 105 110 116 1 152 9.9 0.107 1.5KE120A, G 1N6297A, G 102 5 114 120 126 1 165 9.1 0.107 1.5KE130A, G 1N6298A, G 111 5 124 130 137 1 179 8.4 0.107 1.5KE150A, G 1N6299A, G 128 5 143 150 158 1 207 7.2 0.108 1.5KE160A, G 1N6300A, G 136 5 152 160 168 1 219 6.8 0.108 1.5KE180A, G 1N6302A, G* 154 5 <td>1.5KE68A, G</td> <td>1N6291A, G</td> <td>58.1</td> <td>5</td> <td>64.6</td> <td>68</td> <td>71.4</td> <td>1</td> <td>92</td> <td>16.3</td> <td>0.104</td>	1.5KE68A, G	1N6291A, G	58.1	5	64.6	68	71.4	1	92	16.3	0.104
1.5KE91A, G 1N6294A, G 77.8 5 86.5 91 95.5 1 125 12 0.106 1.5KE100A, G 1N6295A, G 85.5 5 95 100 105 1 137 11 0.106 1.5KE110A, G 1N6296A, G 94 5 105 110 116 1 152 9.9 0.107 1.5KE120A, G 1N6297A, G 102 5 114 120 126 1 165 9.1 0.107 1.5KE130A, G 1N6298A, G 111 5 124 130 137 1 179 8.4 0.107 1.5KE150A, G 1N6299A, G 128 5 143 150 158 1 207 7.2 0.108 1.5KE160A, G 1N6300A, G 136 5 152 160 168 1 219 6.8 0.108 1.5KE170A, G 1N6301A, G 145 5 162 170 179 1 234 6.4 0.108 1.5KE180A, G 1N6302A, G* 154 5	1.5KE75A, G	1N6292A, G	64.1	5	71.3	75	78.8	1	103	14.6	0.105
1.5KE100A, G 1N6295A, G 85.5 5 95 100 105 1 137 11 0.106 1.5KE110A, G 1N6296A, G 94 5 105 110 116 1 152 9.9 0.107 1.5KE120A, G 1N6297A, G 102 5 114 120 126 1 165 9.1 0.107 1.5KE130A, G 1N6298A, G 111 5 124 130 137 1 179 8.4 0.107 1.5KE150A, G 1N6299A, G 128 5 143 150 158 1 207 7.2 0.108 1.5KE160A, G 1N6300A, G 136 5 152 160 168 1 219 6.8 0.108 1.5KE170A, G 1N6301A, G 145 5 162 170 179 1 234 6.4 0.108 1.5KE180A, G 1N6302A, G* 154 5 171 180 189 1 246 6.1 0.108	'	,									
1.5KE110A, G 1N6296A, G 94 5 105 110 116 1 152 9.9 0.107 1.5KE120A, G 1N6297A, G 102 5 114 120 126 1 165 9.1 0.107 1.5KE130A, G 1N6298A, G 111 5 124 130 137 1 179 8.4 0.107 1.5KE150A, G 1N6299A, G 128 5 143 150 158 1 207 7.2 0.108 1.5KE160A, G 1N6300A, G 136 5 152 160 168 1 219 6.8 0.108 1.5KE170A, G 1N6301A, G 145 5 162 170 179 1 234 6.4 0.108 1.5KE180A, G 1N6302A, G* 154 5 171 180 189 1 246 6.1 0.108	1.5KE91A, G	1N6294A, G	77.8	5	86.5	91	95.5	1	125	12	0.106
1.5KE120A, G 1N6297A, G 102 5 114 120 126 1 165 9.1 0.107 1.5KE130A, G 1N6298A, G 111 5 124 130 137 1 179 8.4 0.107 1.5KE150A, G 1N6299A, G 128 5 143 150 158 1 207 7.2 0.108 1.5KE160A, G 1N6300A, G 136 5 152 160 168 1 219 6.8 0.108 1.5KE170A, G 1N6301A, G 145 5 162 170 179 1 234 6.4 0.108 1.5KE180A, G 1N6302A, G* 154 5 171 180 189 1 246 6.1 0.108	1.5KE100A, G	1N6295A, G					105		137		
1.5KE130A, G 1N6298A, G 111 5 124 130 137 1 179 8.4 0.107 1.5KE150A, G 1N6299A, G 128 5 143 150 158 1 207 7.2 0.108 1.5KE160A, G 1N6300A, G 136 5 152 160 168 1 219 6.8 0.108 1.5KE170A, G 1N6301A, G 145 5 162 170 179 1 234 6.4 0.108 1.5KE180A, G 1N6302A, G* 154 5 171 180 189 1 246 6.1 0.108	1.5KE110A, G	1N6296A, G	94		105	110	116	1	152	9.9	0.107
1.5KE150A, G 1N6299A, G 128 5 143 150 158 1 207 7.2 0.108 1.5KE160A, G 1N6300A, G 136 5 152 160 168 1 219 6.8 0.108 1.5KE170A, G 1N6301A, G 145 5 162 170 179 1 234 6.4 0.108 1.5KE180A, G 1N6302A, G* 154 5 171 180 189 1 246 6.1 0.108	1.5KE120A, G	1N6297A, G									
1.5KE160A, G 1N6300A, G 136 5 152 160 168 1 219 6.8 0.108 1.5KE170A, G 1N6301A, G 145 5 162 170 179 1 234 6.4 0.108 1.5KE180A, G 1N6302A, G* 154 5 171 180 189 1 246 6.1 0.108	1.5KE130A, G	1N6298A, G	111	5	124	130	137	1	179	8.4	0.107
1.5KE170A, G 1N6301A, G 145 5 162 170 179 1 234 6.4 0.108 1.5KE180A, G 1N6302A, G* 154 5 171 180 189 1 246 6.1 0.108	,	,									
1.5KE180A, G 1N6302A, G* 154 5 171 180 189 1 246 6.1 0.108	<i>'</i>	,									
		-									
1.5KE200A, G 1N6303A, G 171 5 190 200 210 1 274 5.5 0.108	1.5KE180A, G	1N6302A, G*	154	5	171	180	189	1	246	6.1	0.108
	1.5KE200A, G	1N6303A, G	171	5	190	200	210	1	274	5.5	0.108
1.5KE220A, G 185 5 209 220 231 1 328 4.6 0.109	1.5KE220A, G		185	5	209	220	231	1	328	4.6	0.109
1.5KE250A, G 214 5 237 250 263 1 344 5 0.109	1.5KE250A, G		214	5	237	250	263	1	344	5	0.109

Devices listed in bold, italic are ON Semiconductor Preferred devices. Preferred devices are recommended choices for future use and best overall value.

^{3. 1/2} sine wave (or equivalent square wave), PW = 8.3 ms, duty cycle = 4 pulses per minute maximum.

^{4.} Indicates JEDEC registered data

 ^{5.} A transient suppressor is normally selected according to the maximum working peak reverse voltage (V_{RWM}), which should be equal to or greater than the dc or continuous peak operating voltage level.
 6. V_{BR} measured at pulse test current I_T at an ambient temperature of 25°C

^{7.} Surge current waveform per Figure 5 and derate per Figures 1 and 2. †The "G" suffix indicates Pb–Free package available. *Not Available in the 1500/Tape & Reel

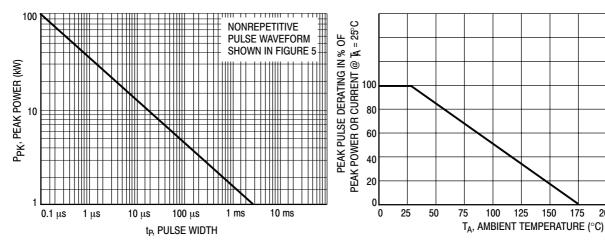


Figure 1. Pulse Rating Curve

Figure 2. Pulse Derating Curve

1N6373, ICTE-5, MPTE-5, through 1N6389, ICTE-45, C, MPTE-45, C

1N6267A/1.5KE6.8A through 1N6303A/1.5KE200A

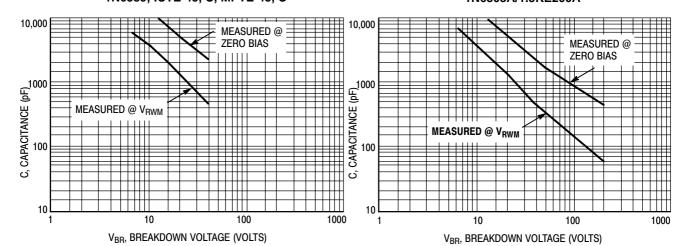


Figure 3. Capacitance versus Breakdown Voltage

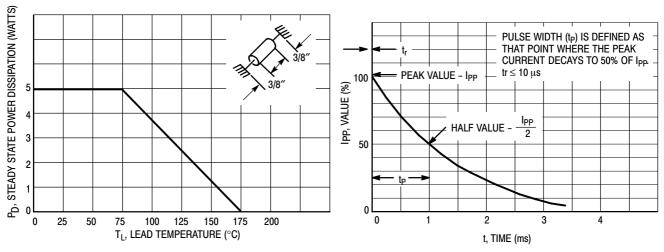


Figure 4. Steady State Power Derating

Figure 5. Pulse Waveform

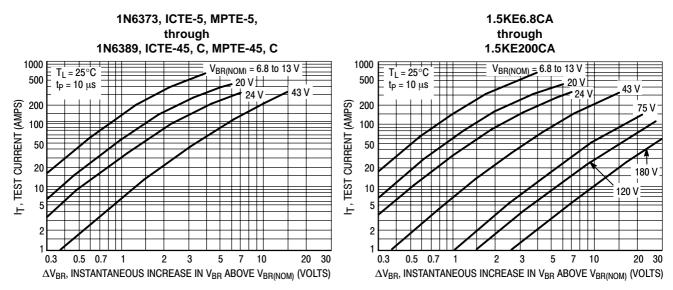


Figure 6. Dynamic Impedance

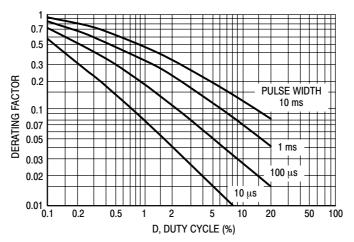


Figure 7. Typical Derating Factor for Duty Cycle

APPLICATION NOTES

RESPONSE TIME

In most applications, the transient suppressor device is placed in parallel with the equipment or component to be protected. In this situation, there is a time delay associated with the capacitance of the device and an overshoot condition associated with the inductance of the device and the inductance of the connection method. The capacitance effect is of minor importance in the parallel protection scheme because it only produces a time delay in the transition from the operating voltage to the clamp voltage as shown in Figure 8.

The inductive effects in the device are due to actual turn-on time (time required for the device to go from zero current to full current) and lead inductance. This inductive effect produces an overshoot in the voltage across the equipment or component being protected as shown in Figure 9. Minimizing this overshoot is very important in the

application, since the main purpose for adding a transient suppressor is to clamp voltage spikes. These devices have excellent response time, typically in the picosecond range and negligible inductance. However, external inductive effects could produce unacceptable overshoot. Proper circuit layout, minimum lead lengths and placing the suppressor device as close as possible to the equipment or components to be protected will minimize this overshoot.

Some input impedance represented by Z_{in} is essential to prevent overstress of the protection device. This impedance should be as high as possible, without restricting the circuit operation.

DUTY CYCLE DERATING

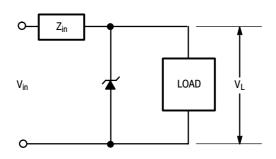
The data of Figure 1 applies for non-repetitive conditions and at a lead temperature of 25°C. If the duty cycle increases, the peak power must be reduced as indicated by the curves of Figure 7. Average power must be derated as the lead or

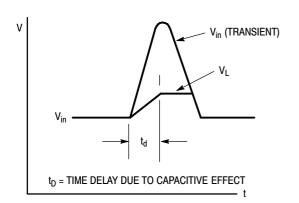
ambient temperature rises above 25°C. The average power derating curve normally given on data sheets may be normalized and used for this purpose.

At first glance the derating curves of Figure 7 appear to be in error as the 10 ms pulse has a higher derating factor than

the $10~\mu s$ pulse. However, when the derating factor for a given pulse of Figure 7 is multiplied by the peak power value of Figure 1 for the same pulse, the results follow the expected trend.

TYPICAL PROTECTION CIRCUIT





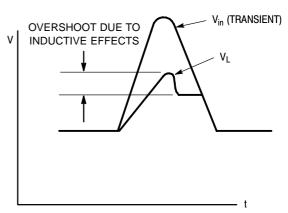


Figure 8.

Figure 9.

UL RECOGNITION*

The entire series has *Underwriters Laboratory Recognition* for the classification of protectors (QVGV2) under the UL standard for safety 497B and File #E210057. Many competitors only have one or two devices recognized or have recognition in a non-protective category. Some competitors have no recognition at all. With the UL497B recognition, our parts successfully passed several tests including Strike Voltage Breakdown test, Endurance

Conditioning, Temperature test, Dielectric Voltage-Withstand test, Discharge test and several more.

Whereas, some competitors have only passed a flammability test for the package material, we have been recognized for much more to be included in their Protector category.

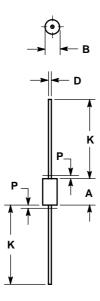
*Applies to 1.5KE6.8A, CA thru 1.5KE250A, CA

CLIPPER BIDIRECTIONAL DEVICES

- Clipper-bidirectional devices are available in the 1.5KEXXA series and are designated with a "CA" suffix; for example, 1.5KE18CA. Contact your nearest ON Semiconductor representative.
- 2. Clipper-bidirectional part numbers are tested in both directions to electrical parameters in preceding table (except for V_F which does not apply).
- 3. The 1N6267A through 1N6303A series are JEDEC registered devices and the registration does not include a "CA" suffix. To order clipper-bidirectional devices one must add CA to the 1.5KE device title.

OUTLINE DIMENSIONS

MOSORB CASE 41A-04 ISSUE D



NOTES:

- DIMENSIONING AND TOLERANCING PER ANSI Y14.5M, 1982.
 2. CONTROLLING DIMENSION: INCH.
- LEAD FINISH AND DIAMETER UNCONTROLLED IN DIMENSION P.
 041A-01 THRU 041A-03 OBSOLETE, NEW
- STANDARD 041A-04

	INC	HES	MILLIMETERS		
DIM MIN		MAX	MIN	MAX	
Α	0.335	0.374	8.50	9.50	
В	0.189	0.209	4.80	5.30	
D	0.038	0.042	0.96	1.06	
Κ	1.000		25.40		
Р		0.050		1.27	

Mosorb and Surmetic are trademarks of Semiconductor Components Industries, LLC.

ON Semiconductor and up are registered trademarks of Semiconductor Components Industries, LLC (SCILLC). SCILLC reserves the right to make changes without further notice ON Semiconductor and war registered trademarks of Semiconductor Components Industries, LLC (SCILLC). SCILLC reserves the right to make changes without further notice to any products herein. SCILLC makes no warranty, representation or guarantee regarding the suitability of its products for any particular purpose, nor does SCILLC assume any liability arising out of the application or use of any product or circuit, and specifically disclaims any and all liability, including without limitation special, consequential or incidental damages. "Typical" parameters which may be provided in SCILLC data sheets and/or specifications can and do vary in different applications and actual performance may vary over time. All operating parameters, including "Typicals" must be validated for each customer application by customer's technical experts. SCILLC does not convey any license under its patent rights or the rights of others. SCILLC products are not designed, intended, or authorized for use as components in systems intended for surgical implant into the body, or other applications intended to support or sustain life, or for any other application in which the failure of the SCILLC product could create a situation where personal injury or death may occur. Should Buyer purchase or use SCILLC products for any such unintended or unauthorized application, Buyer shall indemnify and hold SCILLC and its officers, employees, subsidiaries, affiliates, and distributors harmless against all claims, costs, damages, and expenses, and reasonable attorney fees arising out of, directly or indirectly, any claim of personal injury or death associated with such unintended or unauthorized large steps SCILLC is an Equal to the desiring or manufacture of the party of t associated with such unintended or unauthorized use, even if such claim alleges that SCILLC was negligent regarding the design or manufacture of the part. SCILLC is an Equal Opportunity/Affirmative Action Employer. This literature is subject to all applicable copyright laws and is not for resale in any manner.

PUBLICATION ORDERING INFORMATION

LITERATURE FULFILLMENT:

Literature Distribution Center for ON Semiconductor P.O. Box 5163, Denver, Colorado 80217 USA **Phone**: 303–675–2175 or 800–344–3860 Toll Free USA/Canada Fax: 303-675-2176 or 800-344-3867 Toll Free USA/Canada Email: orderlit@onsemi.com

N. American Technical Support: 800-282-9855 Toll Free

Europe, Middle East and Africa Technical Support: Phone: 421 33 790 2910 Japan Customer Focus Center Phone: 81–3–5773–3850

ON Semiconductor Website: www.onsemi.com

Order Literature: http://www.onsemi.com/orderlit

For additional information, please contact your local Sales Representative