- Low forward voltage drop
- Low leakage current
- 175 °C operating junction temperature
- Designed and qualified for industrial level

DESCRIPTION/APPLICATIONS

300 V series are the state of the art hyperfast recovery rectifiers designed with optimized performance of forward voltage drop and hyperfast recovery time.

The planar structure and the platinum doped life time control guarantee the best overall performance, ruggedness and reliability characteristics.


These devices are intended for use in the output rectification stage of SMPS, UPS, dc-to-dc converters as well as freewheeling diode in low voltage inverters and chopper motor drives.

Their extremely optimized stored charge and low recovery current minimize the switching losses and reduce over dissipation in the switching element and snubbers.

ABSOLUTE MAXIMUM RATINGS						
PARAMETER		SYMBOL	TEST CONDITIONS	MAX.	UNITS	
Peak repetitive reverse voltage		V _{RRM}		300	V	
Average restified forward ourrest	per diode	I _{F(AV)}	T _C = 160 °C	10		
Average rectified forward current	per device			20	A	
Non-repetitive peak surge current		I _{FSM}	T _J = 25 °C	120]	
Operating junction and storage temperatures		T _J , T _{Stg}		- 65 to 175	°C	

ELECTRICAL SPECIFICATIONS (T _J = 25 °C unless otherwise specified)							
PARAMETER	SYMBOL	TEST CONDITIONS	MIN.	TYP.	MAX.	UNITS	
Breakdown voltage, blocking voltage	V _{BR} , V _R	I _R = 100 μA	300	-	-		
Forward valtage	V	I _F = 10 A	-	1.05	1.25	V	
Forward voltage	V _F	I _F = 10 A, T _J = 125 °C	-	0.85	0.95		
Deverse leekers eurrent		$V_{R} = V_{R}$ rated	-	-	20		
Reverse leakage current I _R		$T_J = 125 \ ^{\circ}C, \ V_R = V_R \ rated$	-	6	200	μA	
Junction capacitance	CT	V _R = 300 V	-	30	-	pF	
Series inductance	L _S	Measured lead to lead 5 mm from package body -		8	-	nH	

Hyperfast Rectifier, 2 x 10 A FRED PtTM FEATURES



35 ns

2 x 10 A

300 V

PRODUCT SUMMARY

t_{rr} (maximum)

I_{F(AV)}

 V_{R}

VISHAY	

Vishay High Power Products

20CTH03S/20CTH03-1

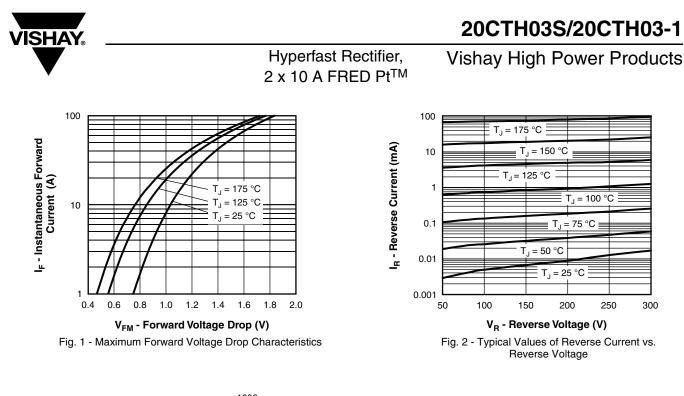
Vishay High Power Products

Hyperfast Rectifier, 2 x 10 A FRED Pt[™]



DYNAMIC RECOVERY CHARACTERISTICS ($T_c = 25$ °C unless otherwise specified)							
PARAMETER	SYMBOL	TEST CONDITIONS		MIN.	TYP.	MAX.	UNITS
P	t _{rr}	I_F = 1.0 A, d I_F /dt = 50 A/µs, V _R = 30 V		-	-	35	
		$I_F = 1.0 \text{ A}, \text{ d}I_F/\text{d}t = 100 \text{ A}/\mu\text{s}, \text{ V}_R = 30 \text{ V}$		-	-	30	
Reverse recovery time		T _J = 25 °C	I _F = 10 A dI _F /dt = 200 A/μs V _R = 200 V	-	31	-	ns
		T _J = 125 °C		-	42	-	
Deals recovery ourrent	I _{RRM}	T _J = 25 °C		-	2.4	-	A
Peak recovery current		T _J = 125 °C		-	5.6	-	
Reverse recovery charge	0	T _J = 25 °C		-	36	-	nC
	Q _{rr}	T _J = 125 °C		-	120	-	

THERMAL - MECHANICAL SPECIFICATIONS							
PARAMETER	SYMBOL	TEST CONDITIONS	MIN.	TYP.	MAX.	UNITS	
Maximum junction and storage temperature range	T _J , T _{Stg}		- 65	-	175	°C	
Thermal resistance, junction to case per diode	R _{thJC}		-	-	1.5	°C/W	
			-	2.0	-	g	
Weight			-	0.07	-	oz.	
Mounting torque			6.0 (5.0)	-	12 (10)	kgf ⋅ cm (lbf ⋅ in)	
Madine device		Case style D ² PAK		20CTH03S			
Marking device		Case style TO-262		20CTH03-1			



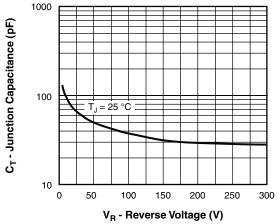


Fig. 3 - Typical Junction Capacitance vs. Reverse Voltage

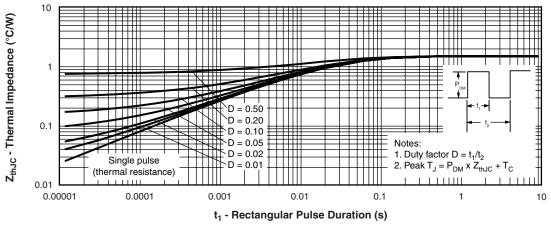
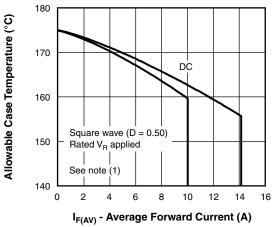


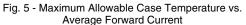
Fig. 4 - Maximum Thermal Impedance Z_{thJC} Characteristics

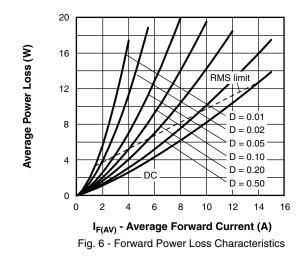
20CTH03S/20CTH03-1

Vishay High Power Products

Hyperfast Rectifier, 2 x 10 A FRED Pt[™]

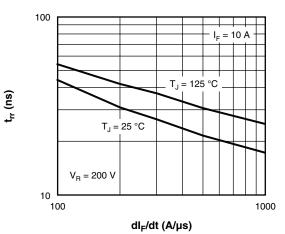






Note

- $^{(1)} \mbox{ Formula used: } T_C = T_J (Pd + Pd_{REV}) \ x \ R_{thJC}; \\ Pd = \mbox{ Forward power loss } = I_{F(AV)} \ x \ V_{FM} \ at \ (I_{F(AV)}/D) \ (see \ fig. \ 6); \\ Pd_{REV} = \mbox{ Inverse power loss } = V_{R1} \ x \ I_R \ (1 D); \ I_R \ at \ V_{R1} = \ Rated \ V_R$



SHAV

Fig. 7 - Typical Reverse Recovery Time vs. dl_F/dt

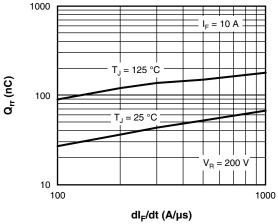


Fig. 8 - Typical Stored Charge vs. dl_F/dt



Hyperfast Rectifier, 2 x 10 A FRED PtTM

Vishay High Power Products

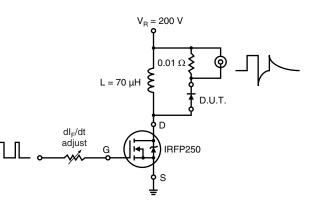


Fig. 9 - Reverse Recovery Parameter Test Circuit

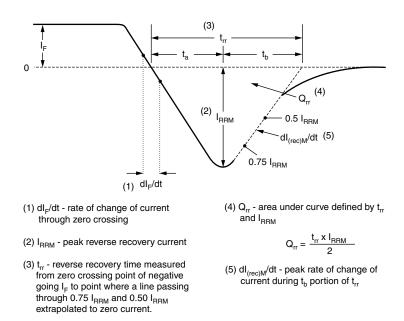


Fig. 10 - Reverse Recovery Waveform and Definitions

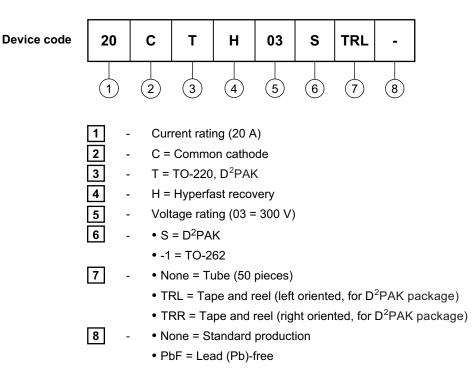
20CTH03S/20CTH03-1



Vishay High Power Products

Hyperfast Rectifier, $2 \times 10 \text{ A FRED Pt}^{\text{TM}}$

ORDERING INFORMATION TABLE



LINKS TO RELATED DOCUMENTS				
Dimensions http://www.vishay.com/doc?95014				
Part marking information	http://www.vishay.com/doc?95008			
Packaging information	http://www.vishay.com/doc?95032			



Vishay

Disclaimer

All product specifications and data are subject to change without notice.

Vishay Intertechnology, Inc., its affiliates, agents, and employees, and all persons acting on its or their behalf (collectively, "Vishay"), disclaim any and all liability for any errors, inaccuracies or incompleteness contained herein or in any other disclosure relating to any product.

Vishay disclaims any and all liability arising out of the use or application of any product described herein or of any information provided herein to the maximum extent permitted by law. The product specifications do not expand or otherwise modify Vishay's terms and conditions of purchase, including but not limited to the warranty expressed therein, which apply to these products.

No license, express or implied, by estoppel or otherwise, to any intellectual property rights is granted by this document or by any conduct of Vishay.

The products shown herein are not designed for use in medical, life-saving, or life-sustaining applications unless otherwise expressly indicated. Customers using or selling Vishay products not expressly indicated for use in such applications do so entirely at their own risk and agree to fully indemnify Vishay for any damages arising or resulting from such use or sale. Please contact authorized Vishay personnel to obtain written terms and conditions regarding products designed for such applications.

Product names and markings noted herein may be trademarks of their respective owners.