PNP Built-in Resistor Transistor MPAK Series Inverter, Driver, Switching

HITACHI

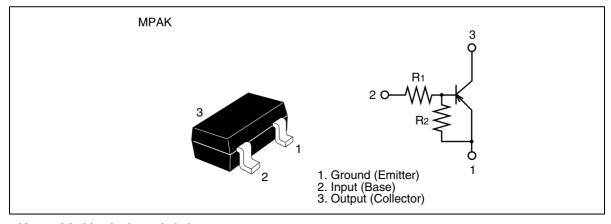
ADE-208-1442B (Z)

Rev.2 Sep. 2001

Features

- Built–in Resistor Type
- Simplifies Circuit Design
- Reduces Board Space
- Complementary pair with BRC144EMP series

Outline



Note: Marking is shown in below.

| Marking | R1 (kΩ) | R2 (kΩ) |
|---------|----------------------|--------------------------|
| AG | 47 | 47 |
| CG | 22 | 22 |
| EG | 10 | 10 |
| GG | 4.7 | 4.7 |
| JG | 2.2 | 2.2 |
| | AG CG EG GG | AG 47 CG 22 EG 10 GG 4.7 |



Absolute Maximum Ratings

 $(Ta = 25^{\circ}C)$

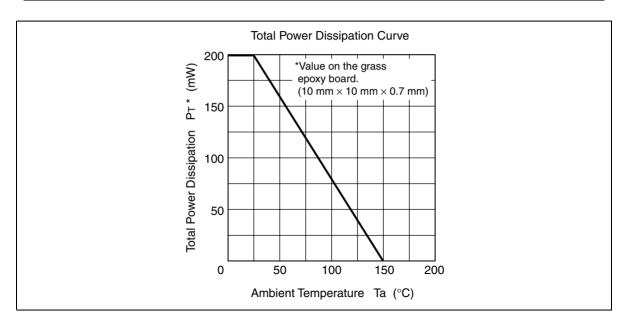
| Item | | Symbol | Ratings | Unit | |
|---------------------|-----------|------------------|-------------|------|--|
| Supply voltage | | V _{cc} | -50 | V | |
| Input voltage | BRA144EMP | V _i | +10 to -50 | V | |
| | BRA124EM | | +10 to -50 | | |
| | BRA114EMP | | +10 to -35 | | |
| | BRA143EMP | | +10 to -25 | | |
| | BRA123EMP | | +10 to -15 | | |
| Output current | | I _o | -100 | mA | |
| Total power dissip | oation | P _. * | 200 | mW | |
| Junction temperat | ture | Tj | 150 | °C | |
| Storage temperature | | Tstg | -55 to +150 | °C | |

^{*}Value on the glass epoxy board. (10 mm × 10 mm × 0.7 mm)

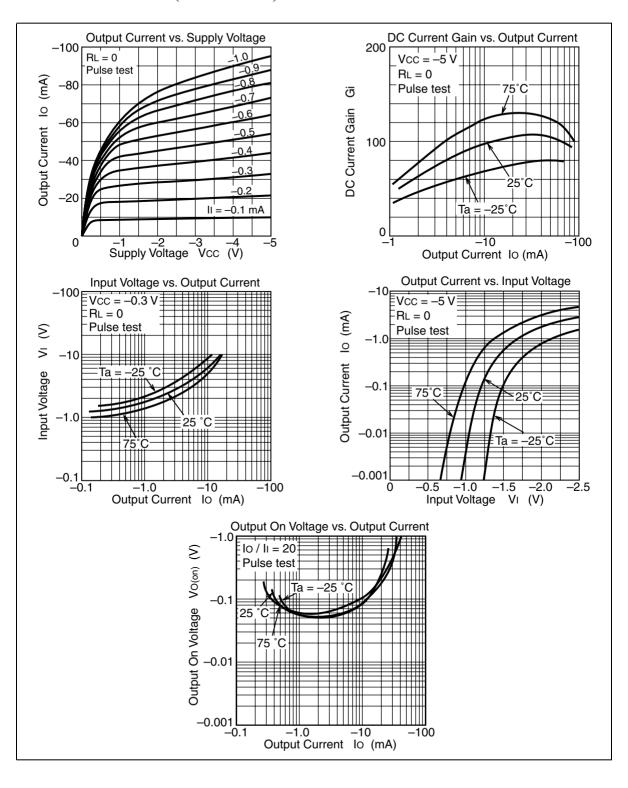
Electrical Characteristics

 $(Ta = 25^{\circ}C)$

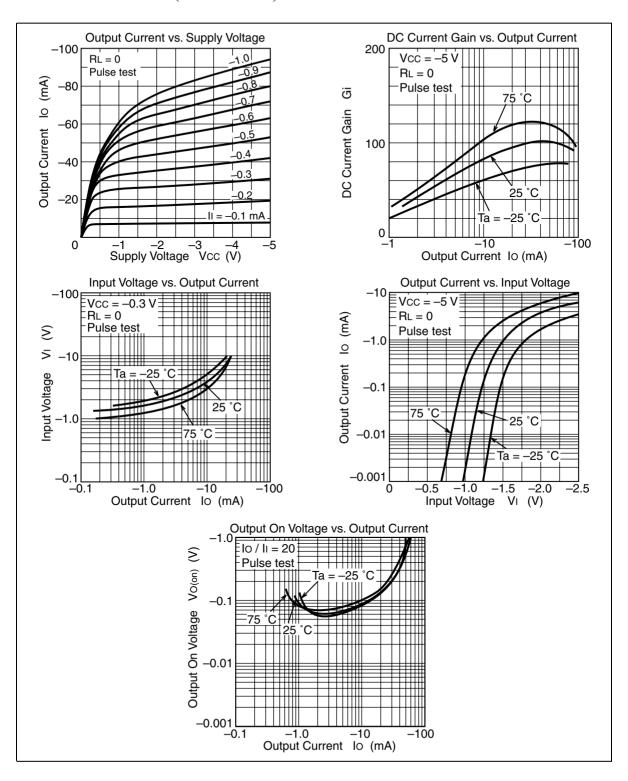
| Item | | Symbol | Min | Тур | Max | Unit | Test conditions |
|-------------------|-----------|--------------------------------|------|-----|------|-------|--|
| Input on voltage | BRA144EMP | V _{I(on)} | -1.5 | _ | -4.5 | V | $V_{cc} = -0.3 \text{ V},$ $I_{o} = -5 \text{ mA}$ |
| | BRA124EMP | | -1.3 | _ | -3.0 | | |
| | BRA114EMP | | -1.2 | _ | -2.4 | | |
| | BRA143EMP | _ | -1.1 | _ | -2.0 | | |
| | BRA123EMP | _ | -1.1 | | -1.8 | | |
| Input off voltage | BRA144EMP | V _{I(off)} | -1.0 | | -1.5 | V | $V_{cc} = -5 \text{ V},$ $I_{o} = -100 \mu\text{A}$ |
| | BRA124EMP | | -1.0 | | -1.5 | | |
| | BRA114EMP | | -1.0 | | -1.5 | | |
| | BRA143EMP | | -1.0 | | -1.5 | | |
| | BRA123EMP | _ | -1.0 | | -1.5 | | |
| Output saturation | n voltage | $V_{\text{O(on)}}$ | _ | _ | -0.3 | V | $I_0 = -10 \text{ mA},$ $I_1 = -0.5 \text{ mA}$ |
| Output cutoff cur | rent | I _{O(off)} | _ | _ | -0.5 | μΑ | $V_{cc} = -50 \text{ V}, I_{I} = 0$ |
| DC current | BRA144EMP | Gi | 70 | _ | _ | | $V_{cc} = -5 \text{ V}, I_{o} = -5 \text{ mA}$ |
| transfer ratio | BRA124EMP | - - | 56 | | _ | | |
| | BRA114EMP | | 30 | | | | |
| | BRA143EMP | | 20 | | _ | | $V_{cc} = -5 \text{ V}, I_{o} = -10 \text{ mA}$ |
| | BRA123EMP | _ | 20 | | _ | | $V_{cc} = -5 \text{ V}, I_{o} = -20 \text{ mA}$ |
| Input resistance | BRA144EMP | R ₁ | 33 | 47 | 61 | kΩ | |
| | BRA124EMP | _ | 15 | 22 | 28 | | |
| | BRA114EMP | _ | 7 | 10 | 13 | | |
| | BRA143EMP | - _ | 3.3 | 4.7 | 6.1 | | |
| | BRA123EMP | - | 1.5 | 2.2 | 2.8 | | |
| Resistance ratio | | R ₁ /R ₂ | 0.8 | 1.0 | 1.2 | | |



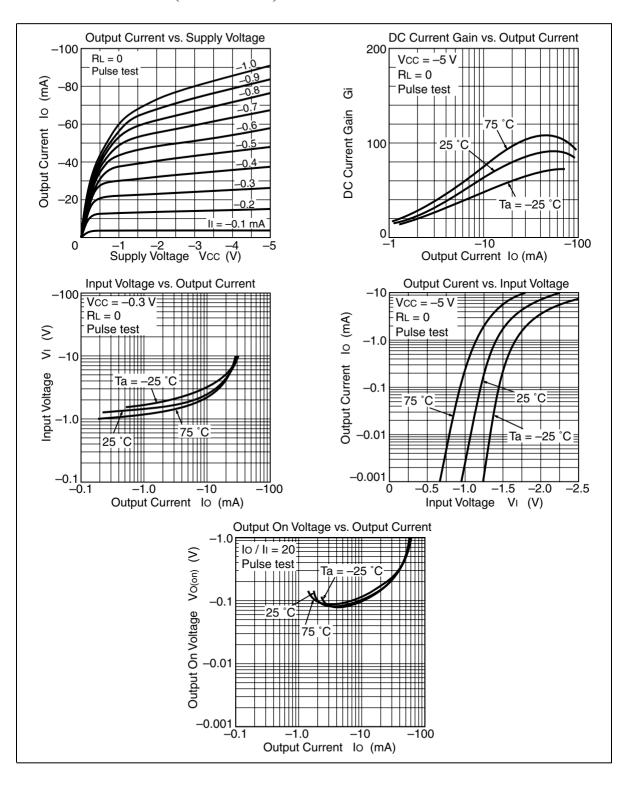
Main Characteristics (BRA144EMP)



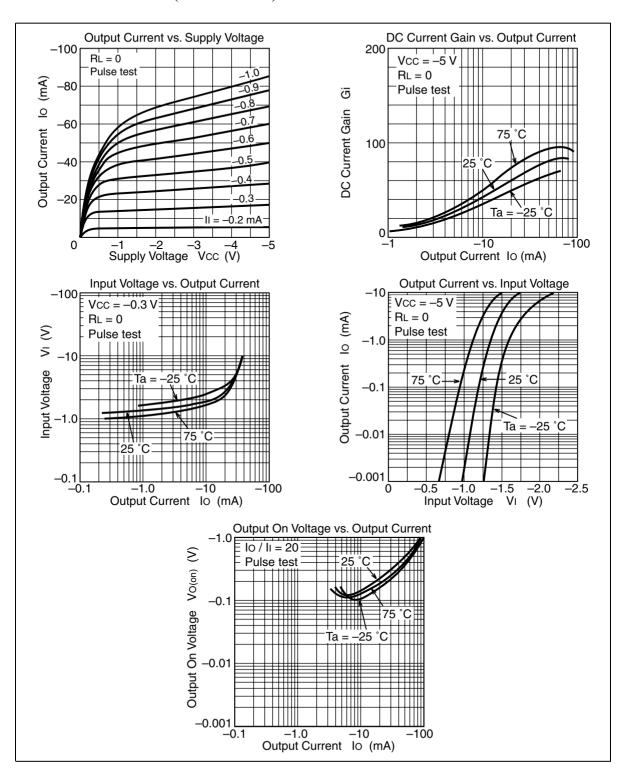
Main Characteristics (BRA124EMP)



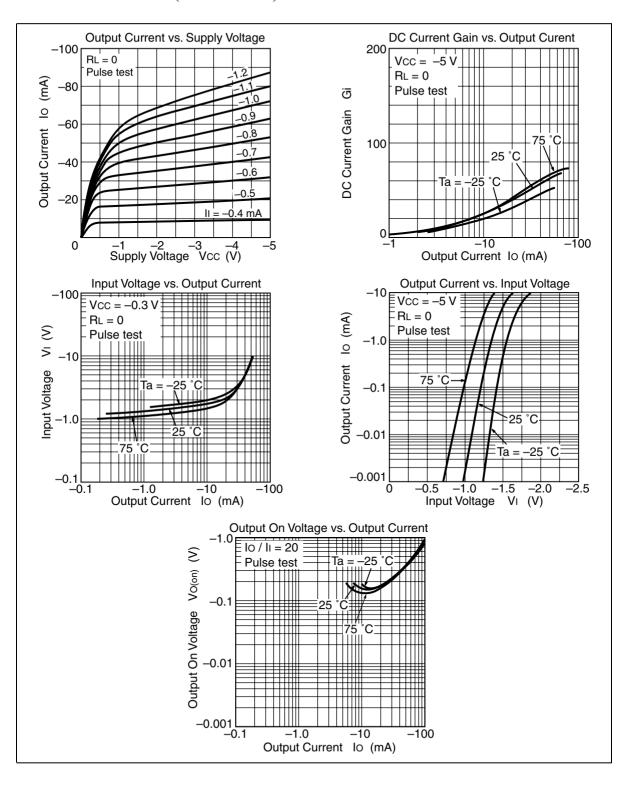
Main Characteristics (BRA114EMP)



Main Characteristics (BRA143EMP)



Main Characteristics (BRA123EMP)



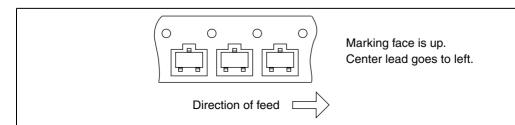
Taping Specification

There are two different size reels in MPAK packaging.

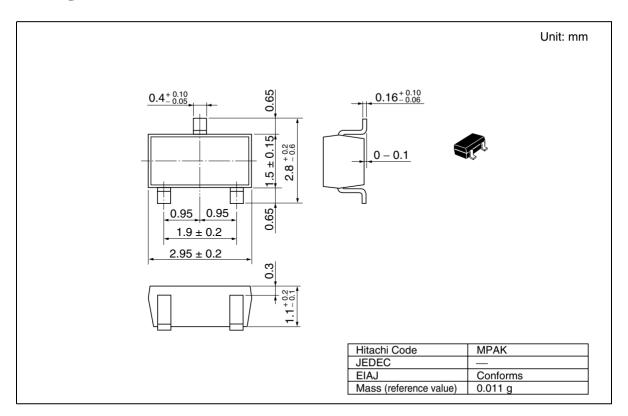
Packing to "Left" direction

Purchasing Identification Code

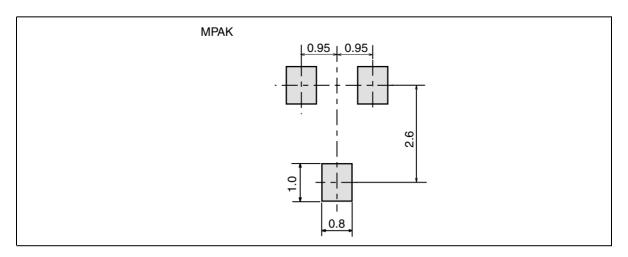
Standard Reel 3000 pcs/reel: Type No. + Mark **TL** Large Reel 12000 pcs/reel: Type No. + Mark **UL**



Package Dimensions



Footprint



Disclaimer

- 1. Hitachi neither warrants nor grants licenses of any rights of Hitachi's or any third party's patent. copyright, trademark, or other intellectual property rights for information contained in this document. Hitachi bears no responsibility for problems that may arise with third party's rights, including intellectual property rights, in connection with use of the information contained in this document.
- 2. Products and product specifications may be subject to change without notice. Confirm that you have received the latest product standards or specifications before final design, purchase or use.
- 3. Hitachi makes every attempt to ensure that its products are of high quality and reliability. However, contact Hitachi's sales office before using the product in an application that demands especially high quality and reliability or where its failure or malfunction may directly threaten human life or cause risk of bodily injury, such as aerospace, aeronautics, nuclear power, combustion control, transportation, traffic, safety equipment or medical equipment for life support.
- 4. Design your application so that the product is used within the ranges guaranteed by Hitachi particularly for maximum rating, operating supply voltage range, heat radiation characteristics, installation conditions and other characteristics. Hitachi bears no responsibility for failure or damage when used beyond the guaranteed ranges. Even within the guaranteed ranges, consider normally foreseeable failure rates or failure modes in semiconductor devices and employ systemic measures such as failsafes, so that the equipment incorporating Hitachi product does not cause bodily injury, fire or other consequential damage due to operation of the Hitachi product.
- 5. This product is not designed to be radiation resistant.
- 6. No one is permitted to reproduce or duplicate, in any form, the whole or part of this document without written approval from Hitachi.
- 7. Contact Hitachi's sales office for any questions regarding this document or Hitachi semiconductor products.

Sales Offices

IITACHI

Semiconductor & Integrated Circuits Nippon Bldg., 2-6-2, Onte-machi, Chiyoda-ku, Tokyo 100-0004, Japan Tel: (03) 3270-2111 Fax: (03) 3270-5109

http://www.hitachisemiconductor.com/

For further information write to:

Hitachi Semiconductor (America) Inc. 179 East Tasman Drive San Jose,CA 95134 Tel: <1> (408) 433-1990 Maidenhead

Hitachi Europe Ltd. Electronic Components Group Whitebrook Park Lower Cookham Road Fax: <1>(408) 433-0223 Berkshire SL6 8YA, United Kingdom

Tel: <44> (1628) 585000 Fax: <44> (1628) 585200

Hitachi Europe GmbH Electronic Components Group Dornacher Straße 3 D-85622 Feldkirchen Postfach 201, D-85619 Feldkirchen Germany

Tel: <49> (89) 9 9180-0 Fax: <49> (89) 9 29 30 00 Hitachi Asia Ltd. Hitachi Tower 16 Collyer Quay #20-00 Singapore 049318 Tel: <65>-538-6533/538-8577

Fax: <65>-538-6933/538-3877 URL: http://semiconductor.hitachi.com.sg Tel: <852>-(2)-735-9218

Hitachi Asia Ltd. (Taipei Branch Office) 4/F, No. 167, Tun Hwa North Road Hung-Kuo Building Taipei (105), Taiwan Tel: <886>-(2)-2718-3666 Fax: <886>-(2)-2718-8180 Telex: 23222 HAS-TP

URL: http://www.hitachi.com.tw

Copyright © Hitachi, Ltd., 2001. All rights reserved. Printed in Japan. Colophon 5.0

Hitachi Asia (Hong Kong) Ltd. Group III (Electronic Components) 7/F.. North Tower World Finance Centre, Harbour City, Canton Road

Tsim Sha Tsui, Kowloon Hong Kong

Fax: <852>-(2)-730-0281 URL: http://semiconductor.hitachi.com.hk