

# SR2332-H

High Brightness Chip LED Lamp

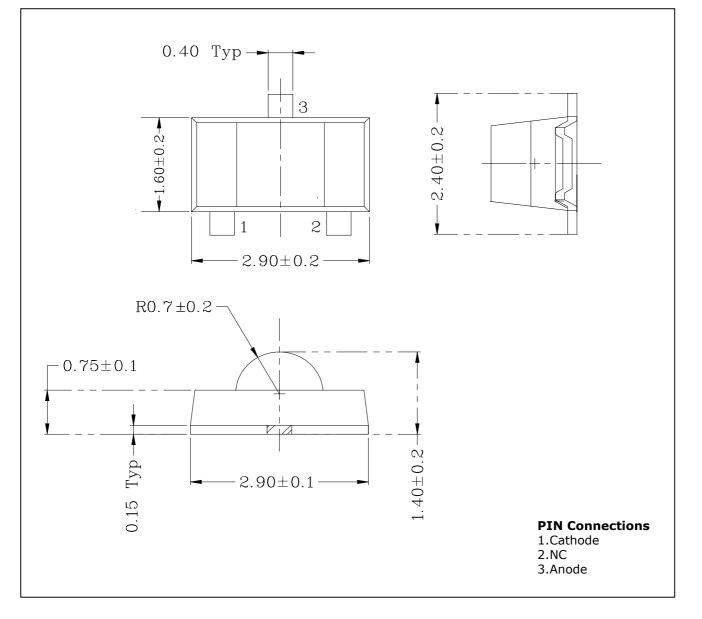
#### Features

- Colorless transparency lens type
- Compact type
- Radiation size 2.9mm(L)×1.6mm(W) surface mount type
- High luminosity

## **Applications**

- LCD backlighting
- Keypad backlighting
- Symbol backlighting
- Front panel indicator lamp

#### **Outline Dimensions**



unit : mm

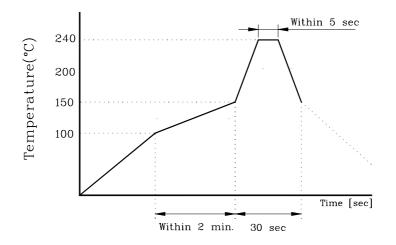
# Absolute maximum ratings

Characteristic	Symbol	Ratings		
Power Dissipation	P <sub>D</sub>	60	mW	
Forward Current	I <sub>F</sub>	25	mA	
* <sup>1</sup> Peak Forward Current	I <sub>FP</sub>	50	mA	
Reverse Voltage	V <sub>R</sub>	4	V	
Operating Temperature	T <sub>opr</sub>	-20~80	°C	
Storage Temperature	T <sub>stg</sub>	-25~85	°C	
* <sup>2</sup> Soldering Temperature (Reflow soldering)	T <sub>sol</sub>	240°C for 3 seconds		

\*1.Duty ratio = 1/16, Pulse width = 0.1ms

\*2. Recommended soldering Temperature Profile

2-1) Preheating  $100^{\circ}$  to  $150^{\circ}$  within 2 minutes Soldering  $240^{\circ}$  within 5 seconds Gradual cooling (Avoid quenching)



### **Electrical Characteristics**

Characteristic	Symbol	<b>Test Condition</b>	Min.	Тур.	Max.	Unit
Forward Voltage	V <sub>F</sub>	I <sub>F</sub> = 20mA	-	1.8	2.3	V
Luminous Intensity	Iv	I <sub>F</sub> = 20mA	-	31	-	mcd
Peak Wavelength	λ <sub>P</sub>	I <sub>F</sub> = 20mA	-	660	-	nm
Spectrum Bandwidth	$\Delta_\lambda$	I <sub>F</sub> = 20mA	-	20	-	nm
Reverse Current	I <sub>R</sub>	V <sub>R</sub> =4V	-	-	10	uA
* <sup>3</sup> Half Angle	θ1/2	I <sub>F</sub> = 20mA	-	±60	-	deg

\*3.  $\theta 1/2$  is the off-axis angle where the luminous intensity is 1/2 the peak intensity

# SR2332-H

# **Characteristic Diagrams**

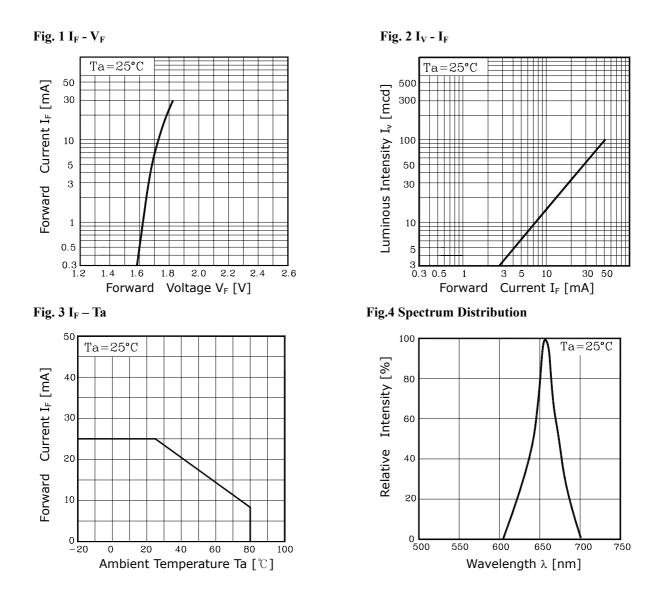
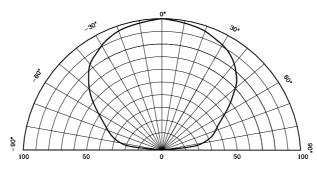


Fig. 5-1 Radiation Diagram



Relative Luminous Intensity Iv [%]

These AUK products are intended for usage in general electronic equipments(Office and communication equipment, measuring equipment, domestic electrification, etc.).

Please make sure that you consult with us before you use these AUK products in equipments which require high quality and/or reliability, and in equipments which could have major impact to the welfare of human life(atomic energy control, airplane, spaceship, traffic signal, combustion central, all types of safety device, etc.).

AUK cannot accept liability to any damage which may occur in case these AUK products were used in the mentioned equipments without prior consultation with AUK.